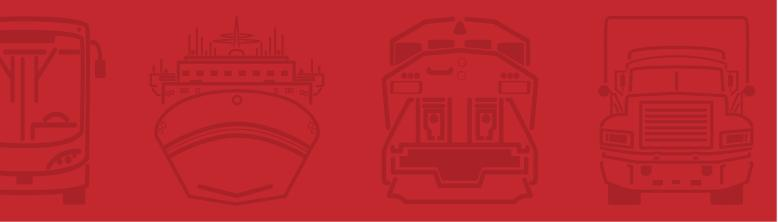
# MIAMI-DADE COUNTY FREIGHT & LOGISTICS OVERVIEW

## Florida Department of Transportation













THE DEPARTMENT WILL PROVIDE A SAFE TRANSPORTATION SYSTEM THAT ENSURES
THE MOBILITY OF PEOPLE AND GOODS, ENHANCES ECONOMIC PROSPERITY AND
PRESERVES THE QUALITY OF OUR ENVIRONMENT AND COMMUNITIES.









# **Miami-Dade County**

## FREIGHT & LOGISTICS OVERVIEW

COUNTY SEAT	LARGEST CITY	AREA	POPULATION	POPULATION GROWTH RATE
Miami, FL	Miami, FL	2430 square miles	2,496,435	10.8 % (2000-2010)

Chamber of Commerce website: http://www.miamichamber.com/

- Miami-Dade continues to rank as one of the leading international trade hubs in the world and set a new national record for trade surplus of \$25.70 billion.
- Miami-Dade maintains active participation in the Sister Cities program that fosters cultural understanding, trade, and commerce by receiving foreign trade missions and leading missions to partner communities.
   Miami-Dade currently retains partnerships with 25 Sister Cities.



#### **Top 5 Growing Industries**

INDUSTRY	NET JOB CREATION
1. Retail Trade	22,811
2. Accommodation and Food Services	11,742
3. Health Care and Social Assistance	11,473
4. Educational Services	8,139
5. Professional, Scientific, and Technical Services	6,319


Source: Florida Department of Economic Opportunity. Labor Market Statistics Center. LEHD State of Florida County Reports-Quarterly Workforce Indicators 2010-2011



#### **Largest Industry Sectors by Employment**

INDUSTRY SECTORS	% OF WORKFORCE
1. Trade, Transportation, and Utilities	25.7%
2. Education and Health Services	16.0%
3. Professional and Business Service	13.0%

Source: Enterprise Florida



#### **Major Private Sector Employers**

EMPLOYER	BUSINESS LINE	NUMBER OF EMPLOYEES
1. University of Miami	Education	12,765
2. Publix Supermarkets	Retail	11,760
3. Baptist Health South Florida	Healthcare	11,615
4. American Airlines	Air Transportation	9,000
5. Winn-Dixie Stores	Retail	8,000

Source: Enterprise Florida

#### **Key Transportation and Freight Facilities** I-75, I-95, I-195, I-395, US 1, SR 997, Airport STRATEGIC INTERMODAL Expressway, Gratigny Parkway, Palmetto SYSTEM (SIS) HIGHWAYS Expressway, East-West (Dolphin) Expressway, South Dade Expressway, Florida's Turnpike SIS RAILROADS Florida East Coast Railway, FDOT/Tri-Rail SIS AIRPORTS Miami International Airport SIS SEAPORTS Port of Miami **NON SIS STATE HIGHWAYS** SR A1A, SR 90, SR 9 Homestead General, Kendall-Tamiami **GENERAL AVIATION** Executive, Opa-Locka Executive, Miami **AIRPORTS** Seaplane Base

Top	<b>Imports</b>
INROLL	ND FREIGHT

INBOUND FREIGHT	TRUCK TONNAGE
1. Food or Kindred Products	7,535,198
2. Petroleum or Coal Products	6,484,355
3. Bulk Movement in Boxcars	5,122,029
4. Clay, Concrete, Glass or Stone	2,156,087
5. Chemicals or Allied Products	2,137,139

Source: IHS Global Inc.'s Transearch, 2011

#### **Top Exports**

OUTBOUND FREIGHT	TRUCK TONNAGE
1. Bulk Movement in Boxcars	16,658,127
2. Clay, Concrete, Glass or Stone	3,129,020
3. Nonmetallic Minerals	2,834,699
4. Food or Kindred Products	1,864,497
5. Waste or Scrap Materials	773,441

Source: IHS Global Inc.'s Transearch, 2011

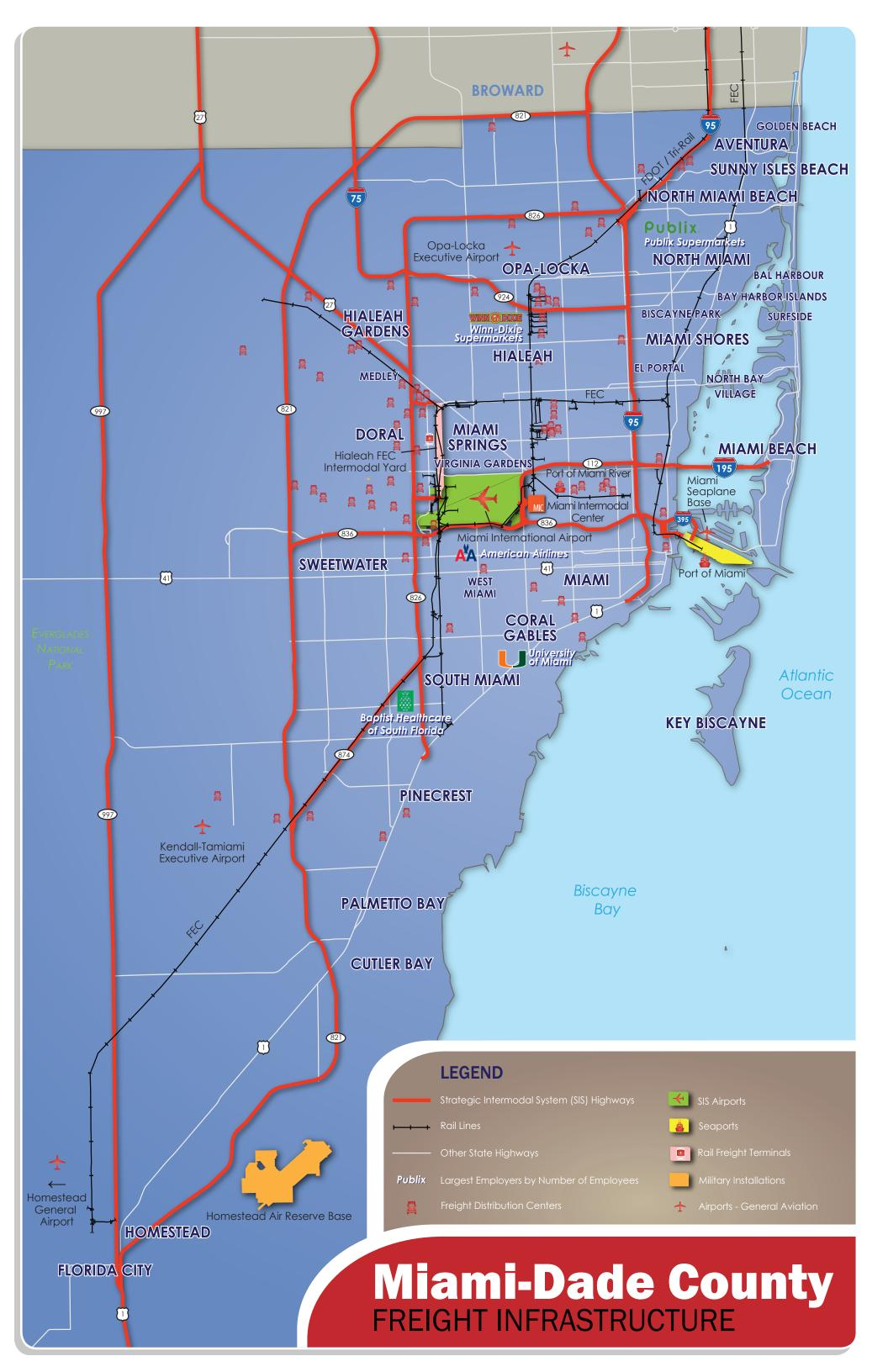


#### **Top Trading Partners**

IMPORTS	TRUCK TONNAGE
Broward County, FL	4,044,260
Palm Beach County, FL	2,457,294
Hillsborough County, FL	2,078,980
Orange County, FL	1,488,532
Polk County, FL	1,135,102
Hillsborough County, FL Orange County, FL	2,078,980 1,488,532

### Top Trading Partners

EXPORTS	TRUCK TONNAGE	
Broward County, FL	6,904,915	
Palm Beach County, FL	3,085,191	
Hillsborough County, FL	1,904,954	
Orange County, FL	1,705,876	
Duval County, FL	1,509,438	



## **Florida**

## FREIGHT & LOGISTICS OVERVIEW

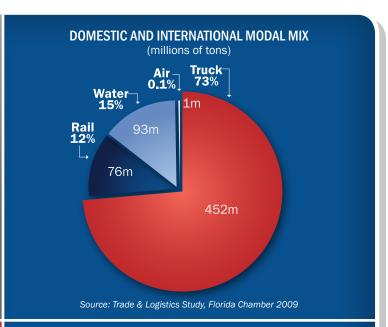
POPULATION	POPULATION RANK	AREA	AREA RANK	POPULATION GROWTH RATE
18.8 million	4th	53,625 sq. mi.	22nd	17.6% (2000-2010)

Chamber of Commerce website: http://www.flchamber.org



- 1. Trade, Transportation, and Utilities
- 2. Education and Health Services
- 3. Government Services
- 4. Professional and Business Services
- 5. Healthcare and Social Assistance
- 6. Leisure and Hospitality


Source: Department of Economic Opportunity-Current Employment Statistics (2012)



# **Top Business Sector Initiatives for Retention and Promotion**

- 1. Clean Energy
- 2. Information Technology
- 3. Life Sciences
- 4. Aviation/ Aerospace
- 5. Homeland Security/ Defense
- 6. Financial/ Professional Services

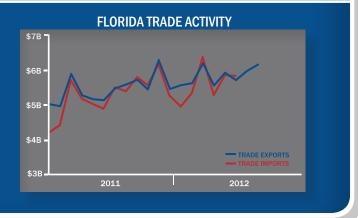
Source: Florida Chamber of Commerce



#### **Top International Trade Partners**

The state of Florida is a major international hub accounting for approximately \$149 billion in international trade activity in 2011.

EXPORTS	IMPORTS		
1. Switzerland 😛	1. China		
2. Brazil	2. Mexico		
3. Venezuela	3. Japan		
4. Canada	4. Canada		
5. Colombia	5. Colombia		
Source: Trade & Logistics Study, Florida Chamber			



Florida infrastructure moves 762 million tons of freight traffic annually. The state highway system sees 195,755 million annual vehicle miles of travel. Truck travel accounted for approximately 11% of vehicle miles traveled on the SIS in 2010.

Florida has over 2,700 miles of rail lines, which move over 98 million tons of freight annually.

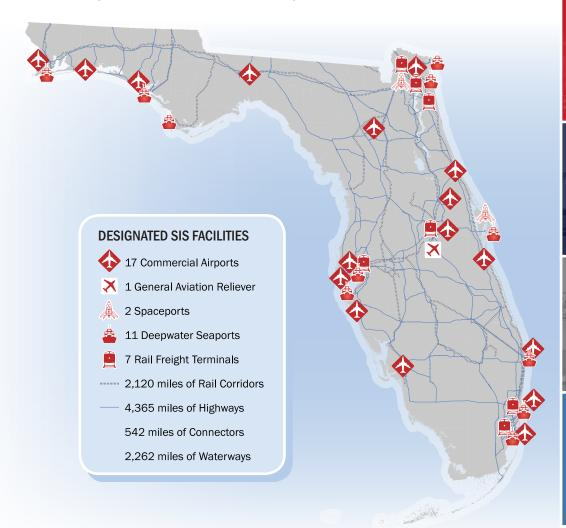
#### Florida's Strategic Intermodal System (SIS)

- Strategic Consists of statewide and regionally significant facilities and services
- **Intermodal** Contains all forms of transportation for moving both people and goods, including linkages for smooth and efficient transfers between modes and major facilities
- **System** Integrates individual facilities, services, forms of transportation (modes) and linkages into a single, integrated transportation network

#### The SIS was established to:

- Efficiently serve the mobility needs of Florida's citizens, businesses and visitors
- Help Florida become a worldwide economic leader, enhance economic prosperity and competitiveness, enrich quality of life and reflect responsible environmental stewardship





Florida has 784 aviation facilities, 129 public use, and 19 have commercial service.

The state boasts 2 spaceports and 5 active launch facilities.

Florida's 15 deepwater seaports moved 106.4 million tons of cargo and handled 2.8 million TEU's (20 foot equivalent container unit) in 2010.

Seven of the 15 seaports in Florida carried 12.7 million passengers, 12.1 million of which sailed on multi-day cruises in 2010.

100% of SIS waterborne freight in Florida is on a coastal or international shipping route.

16 Fortune 500 companies have their headquarters in Florida.



1601 Biscayne Boulevard Miami, Fl 33132 (305) 350-7700



800 N. Magnolia Avenue, Suite 1100 Orlando, Florida 32803 (407) 956-5600



1580 Waldo Palmer Lane, Suite 1 Tallahassee, Florida 32308 (850) 921-1119



136 S. Bronough Street Tallahassee, Florida 32301



A message from Governor Scott on the future of Florida's Freight and Trade

#### **FDOT CONTACTS**

Ananth Prasad, P.E. Secretary of Transportation Phone (850) 414-5205 Ananth.Prasad@dot.state.fl.us

Juan Flores Administrator, Freight Logistics & Passenger Operations Phone (850) 414-5245 Juan.Flores@dot.state.fl.us **Richard Biter** 

Assistant Secretary for Intermodal Systems Development Phone (850) 414-5235 Richard.Biter@dot.state.fl.us

Gustavo "Gus" Felix Pego, P.E. District 6 Secretary Phone (305) 470-5253 Gus.Pego@dot.state.fl.us



#### **FEDERAL LEGISLATIVE CONTACTS**

United States Senate Bill Nelson Phone (202) 224-5274

United States Senate Marco Rubio Phone (202) 224-3071

U.S. House of Representative District 23, Debbie Wasserman Schultz Phone (202) 225-7931

U.S. House of Representative District 25, Mario Diaz-Balart Phone (202) 225-4211

U.S. House of Representative District 26, Joe Garcia Phone (202) 225-2778

U.S. House of Representative District 27, Lleana Ros-Lehtinen Phone (202) 225-3931

STATE LEGISLATIVE CONTACTS

Florida Senate District 35, Gwen Margolis Phone (850) 487-5035 Florida Senate

District 36, Oscar Braynon, II Phone (850) 487-5036

Florida Senate District 37, Anitere Flores Phone (850) 487-5037

Florida Senate District 38, Rene Garcia <u>Phone (8</u>50) 487-5038

Florida Senate District 39, Dwight Bullard Phone (850) 487-5039

Florida Senate District 40, Alex Diaz de la Portilla Phone (850) 487-5040

Florida House of Representatives District 100, Joseph A. Gibbons Phone (850) 717-5100

Florida House of Representatives District 102, Sharon Pritchett Phone (850) 717-5102

Florida House of Representatives District 103, Manny Diaz, Jr. Phone (850) 717-5103 Florida House of Representatives District 105, Carlos Trujillo Phone (850) 717-5105

Florida House of Representatives District 107, Barbara Watson Phone (850) 717-5107

Florida House of Representatives District 108, Daphne D. Cambell Phone (850) 717-5108

Florida House of Representatives District 109, Cynthia A. Stafford Phone (850) 717-5109

Florida House of Representatives District 110, Jose R. Oliva Phone (850) 717-5110

Florida House of Representatives District 111, Eduardo "Eddy" Gonzalez Phone (850) 717-5111

Florida House of Representatives District 112, Jose Javier Rodriguez Phone (850) 717-5112

Florida House of Representatives District 113, David Richardson Phone (850) 717-5113 Florida House of Representatives District 114, Erik Fresen Phone (850) 717-5114

Florida House of Representatives District 115, Michael Bileca Phone (850 )717-5115

Florida House of Representatives District 116, Jose Felix Diaz Phone (850) 717-5116

Florida House of Representatives District 117, Kionne L. McGhee Phone (850) 717-5117

Florida House of Representatives District 118, Frank Artilles Phone (850) 717-5118

Florida House of Representatives District 119, Jeanette M. Nuñez Phone (850) 717-5119

Florida House of Representatives District 120, Holly Merrill Raschein Phone (850) 717-5120



In recognition of the significant role that freight mobility plays as an economic driver for the state, an Office of Freight, Logistics and Passenger Operations has been created at FDOT. This office has been tasked with meeting the requirements of legislation in Florida House Bill 599, as well as meeting national freight guidance offered in H.R. 4348, the Moving Ahead for Progress in the 21st Century Act (MAP-21).

HB599 requires FDOT to lead the development of a plan to "enhance the integration and connectivity of the transportation system across and between transportation modes throughout the state." For this reason, Florida is already on schedule to meet MAP-21 guidelines and has become a leader in freight issues through its ongoing work in developing a Freight Mobility and Trade Plan. For more information, please see www.freightmovesflorida.com..